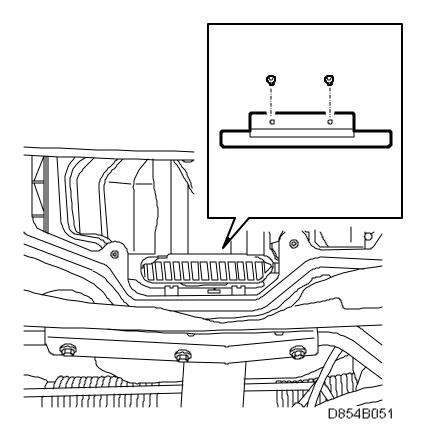
SERVICE INFORMATION

| Bulletin Nbr: | 854-2233 |
|---------------|-----------|
| Date: | .May 2000 |
| Market: | all |

Water on floor



Cars affected

All Saab 9-3 equipped with A/C or ACC.

Background

In certain hot weather conditions with high humidity, it is possible that the climate system does not manage to dehumidify all the damp air. This can result in water dropping onto the floor from the lower air vents.

After customer complaint, proceed as follows.

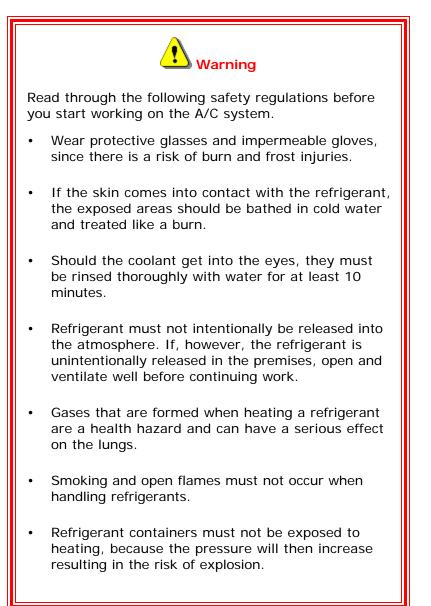
Symptom description

Water on floor. Water dropping onto the floor from the lower air vents.

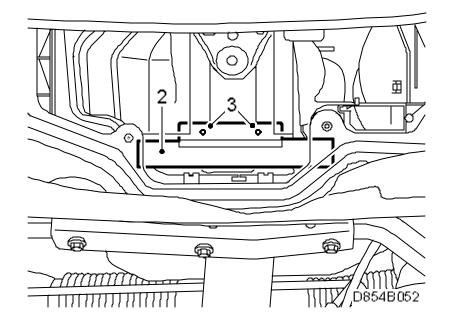
Parts required

53 32 358 Air deflector including screws (CA: 30586511)

Procedure



- 1. Remove the ventilation fan as instructed in WIS, see "Body Automatic Climate Control ACC Adjustment/replacement Ventilation fan".
- 2. Place the air deflector in the bottom of the fan housing so it rests on the radius on the front edge.



3. Drill a 1.5 mm hole using the air deflector as a template. Drill in the centre of the hole but not deeper than 5 mm as the evaporator may be damaged.

Note

Use a drill stop.

Screw on the air deflector using the two screws.

- 4. Fit the ventilation fan as instructed in WIS, see "Body Automatic Climate Control ACC Adjustment/replacement Ventilation fan".
- 5. Check the function of the fan.

Time/Warranty information

To resolve a customer complaint for a vehicle <u>in warranty</u>, submit a claim using the following information:

Failed object: 85404

Fault/Reason code: 56

Location code: 09 (US=0) 09

Warranty type (US): 01

Repair/Action code: 10

Labor operation (US): 85404

Time: 0.6 hrs.

(CA: D1322)